






2. Infinity Corridor (24/7 access)
3. Visitor Centre
4. Hostel Reception
5. Kit/Gear Storage Room
6. Lounge/ Social Space
8. Communal Kitchen/D
9. Interior Courtyard
10. Green Tiered Courty
11. Male WC
12. Female WC

8. Communal Kitchen/Dining
9. Interior Courtyard
10. Green Tiered Courtyard
11. Male WC
12. Female WC
13. Care
14. Stairs do
15. Access d
Steps
16. Social Lo
17. Landing

13. Cafe
14. Stairs down outside
15. Access down to Whaligoe
Steps
16. Social Lounge
18. Hostel Bunk Room
19. WC
20. Showers
21. Upper cafe mezzanine
22. Outdoor Terrace





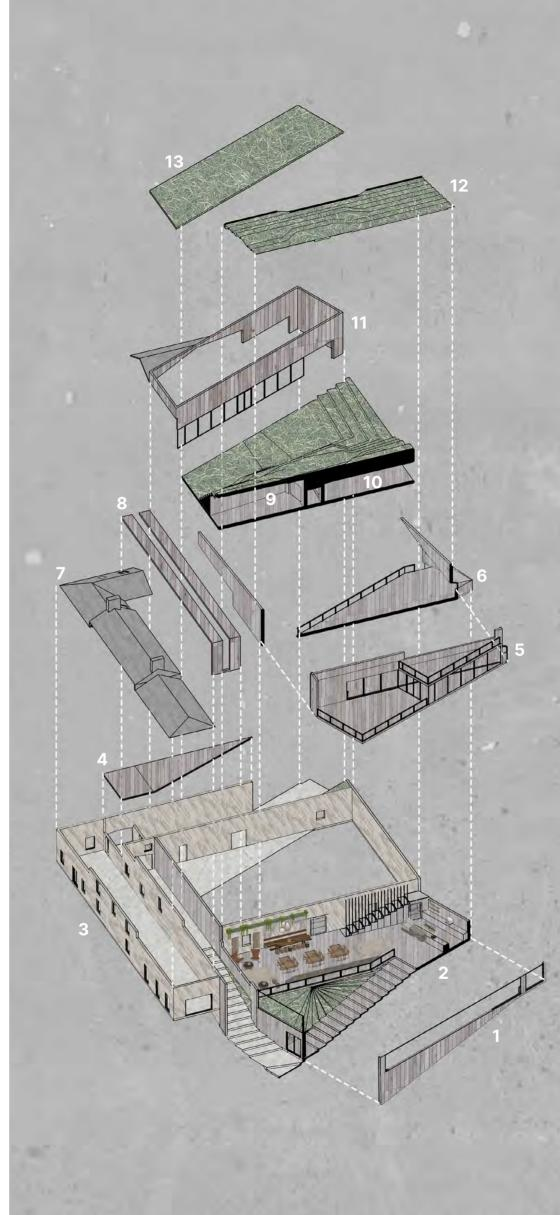
FUTURE POSSIBILITIES OF AWE-INDUCING DESIGN

Designing with the intention to evoke awe is crucial for improving human wellbeing, as it has been scientifically proven to promote positive emotions such as connectedness, gratitude, and positivity. Moreover, the experience of awe can boost the immune system and encourage individuals to act in ways that benefit society and the environment, making it a vital emotion for promoting sustainability and social responsibility.

Research has revealed that the exposure to awe is most advantageous during times of stress or difficulty, as it can offer individuals a sense of perspective and help them reframe their challenges in a positive manner. However, even in everyday life, experiencing awe can stimulate creativity, enhance mental wellbeing, and provide a stronger sense of purpose and meaning.

To harness the power of awe in the future, it is imperative to persist in designing environments and encounters that foster this emotion. By incorporating elements of natural beauty, vastness, innocuous threat and transcendence into our built environments, we can create transformative experiences that inspire visitors to see the world in a new light.









- 1. Extension Exterior Wall
 2. New Extension Lower Level Cafe
 3. Existing Building
 4. Hostel Second Floor
 5. Cafe Outdoor Terrace
 6. Upper Level Cafe
 7. Existing Building Roof

 8. Open Infinity Corridor
 9. Public Toilets
 10. Cafe Kitchen
 11. Visitor Centre Extension
 12. Tiered Grass Courtyard
 13. Green Roof







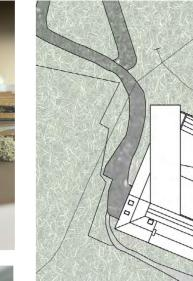




CANTILEVER WALKWAY DETAIL DESIGN

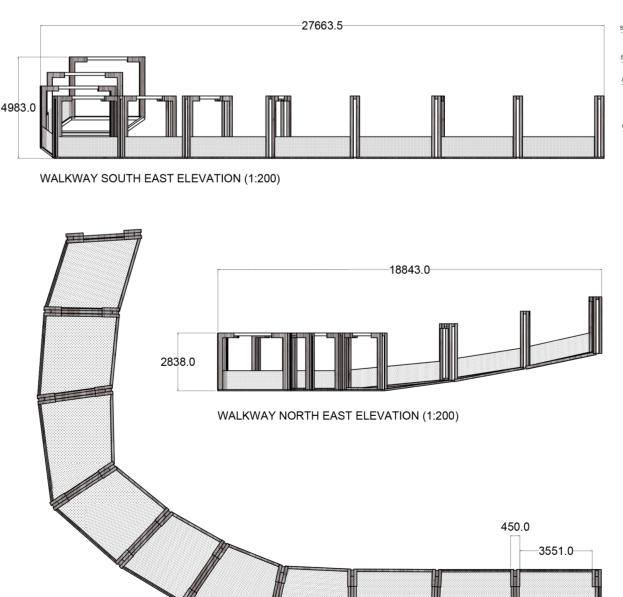
WALKWAY PLAN (1:200)

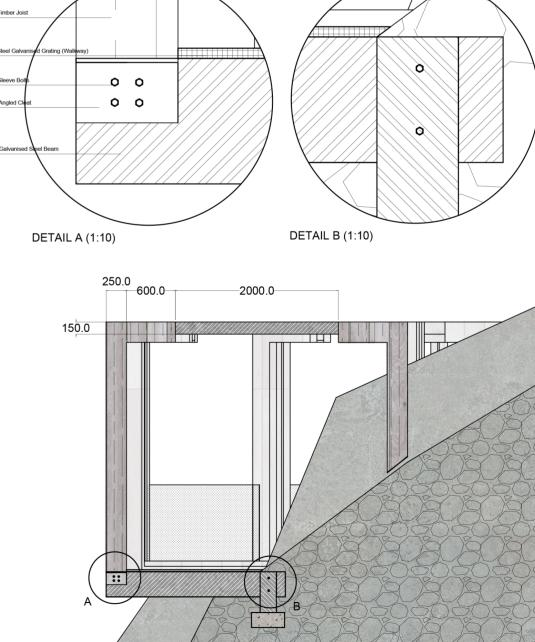












SECTION CUT OF WALKWAY INTERSECTION WITH ROCK FACE (1:50)

